

Annotated nomination papers – Parishes – England

I Introduction

- 1.1 The nominations process is a key element in the administration of elections, and at scheduled local government elections there can be numerous nomination papers to process from multiple candidates/agents with varying levels of experience.
- 1.2 This document, which includes annotated nomination forms, has been produced as a guide for Returning Officers, their deputies, and any staff appointed to assist with the checking of nomination papers. The notes cover points that commonly cause confusion or difficulty, which staff can refer to when checking that a nomination paper is completed properly.

Contents	Pages
Process and forms	2
Key statutory references	<u>3</u>
Annotated forms	<u>4-13</u>
Appendix A – Example of correctly completed nomination paperwork	<u> 4- 7</u>



2 **Process and forms**

- 2.1 Generally, there are three documents that all candidates must submit to make their nomination valid:
 - Nomination form
 - Home Address form
 - Consent to nomination

These forms must be delivered by hand, must be originals not copies and anything received by email/fax will not be valid.

- 2.2 Candidates standing on behalf of a registered political party will also need to submit:
 - a certificate of authorisation
 - an emblem request form (if they want an emblem on the ballot paper)

These can be delivered by hand or by post but must be originals and anything received by email/fax will not be valid.

- 2.3 Election agents are not appointed at parish elections.
- 2.4 Any issues which are unclear when processing nominations must be escalated to the Returning Officer.
- 2.5 It is good practice to informally check nomination papers before their formal submission. This can allow candidates or agents to make any corrections or complete new nomination forms as necessary.
- 2.6 After informally checking nomination papers, and any issues have been addressed, candidates should be invited to formally submit the nomination paper. It is at that point that staff should record the date and time received, and number the form(s) in the order in which they are submitted.
- 2.7 Once a nomination has been formally submitted a candidate cannot amend any details. But if a candidate changes their mind and they no longer want to stand for election, they can withdraw until 16:00 on the 19th working day before the poll.



3 Key Statutory References

Key statutory references

The Local Elections (Parish and Communities) (England and Wales) Rules 2006

Other useful guidance sources

Electoral Commission Guidance for Returning Officers - Local Elections in England

Guidance for Candidates at Parish council elections in England

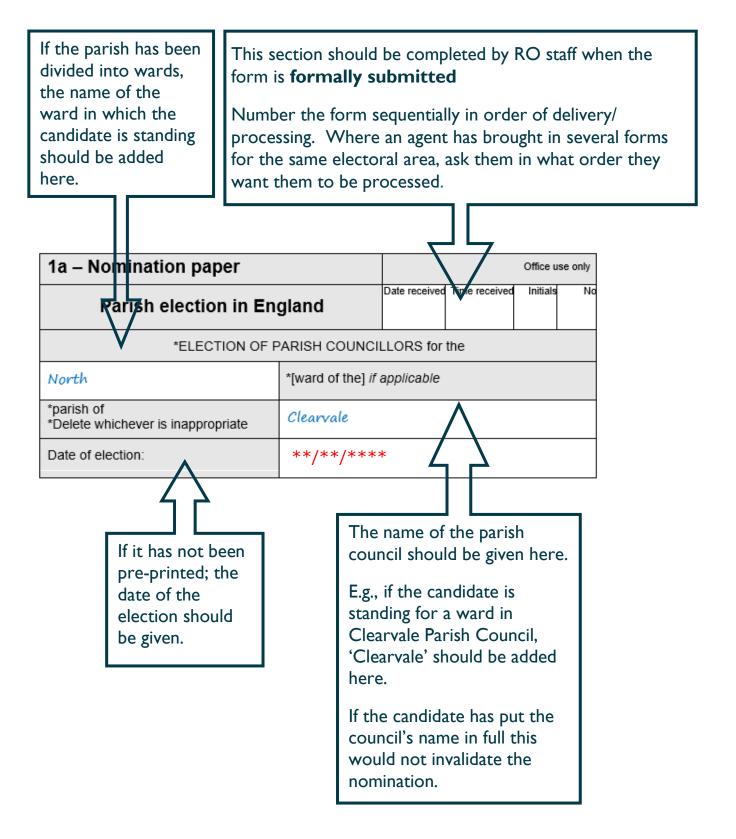


4 Annotated forms

4.1 These annotated forms cover areas that commonly cause confusion or difficulty, which staff can refer to when checking that a nomination paper is completed properly. Notes have been added to draw attention to the areas where candidates may have questions or made errors, and to remind staff where they need to add details.



Form Ia – Nomination paper (header)





Form Ia – Nomination paper (Candidate's details)

The Candidate's details section must be completed in full before any electors sign the nomination paper

Full names must b added here – no Prefixes (e.g., Sir) suffixes (e.g., Snr) not be used. We, the undersigned, being local governmen	initials. or must	tł co T aj bi o	is not vital nat this is ompleted. itles will not opear on the allot paper or ther notices.
nominate the under-mentioned person as a c Candidate's Details Candidate's surname	andidate at the s		
Other forenames in full Jos	eph		WayDirother
Commonly used surname (if any)			
Commonly used forenames (if any) Jo			
Description (if any) Use no more than six words	nmunity Focus	sed Doct	or V
L	Ϋ́		

The description may be left blank.

OR the candidate could use the description 'Independent'.

OR the candidate can use a description of 6 words or less which identifies them and is unlikely to associate them with a political party. Examples include 'Farmer', 'Baker in the High Street', or 'member of village action team', etc;

OR - for political party candidates, they would need to enter the registered party name or description as authorised by the party. This must be as registered with the <u>Electoral Commission</u>, and must match **EXACTLY** with the description authorised on Form 2 – the Certificate of Authorisation.

It is important to read the <u>EC guidance</u> if a description is used.

This is optional. If the candidate is commonly known by a different name to their actual name, this/these should be entered here. Or, if they use one or more of their names given on the nomination paper in a different manner (e.g. if they are known by their middle name), they should enter it here.

The commonly used name will then appear on the ballot paper and the Statement of Persons Nominated instead of the actual name.

Usually, you will take the commonly used name at face value, but it may be rejected if it is obscene or offensive, or its use could mislead or confuse electors.

It is important to read the <u>EC guidance</u> if a commonly used name is used.



Form Ia – Nomination paper (subscribers)

	1	1	F lastan		1	
	Cignoturo	Print name		Electoral number		
	Signature	Philithame	Polling District	Elector Number		
Proposer	S Jones	Sarah Jones	AE	123	1	
Seconder	Tlones	Tom Jones	AE	124		

The form must be signed by two registered electors, a proposer and seconder from the parish, or if the parish is warded, from the relevant parish ward.

If you are publishing the NOE early, you can assist candidates/agents with elector numbers providing they tell you the full name and address of the subscribers.

Each subscriber must sign the nomination form in the signature column. Their name must be printed too, preferably in capitals and does not have to match the name as printed in the register.

An elector must not sign more nomination papers than there are vacancies in the parish/ward.

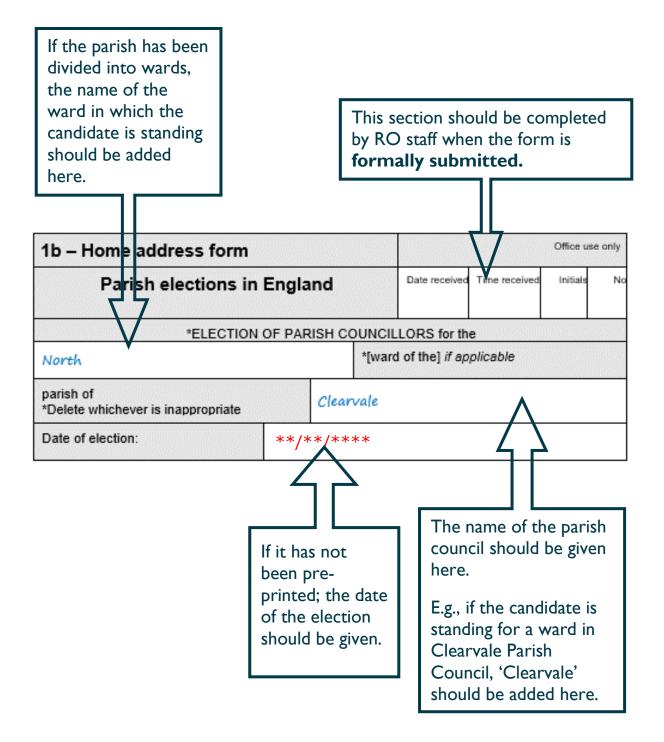
The details of the subscribers should be input into the election management software to check that they are registered, and no subscriber has signed more forms than permitted.

For further information see the EC guidance.

The candidate should include the polling district reference and elector number from the register in force when the Notice of Election (NOE) is published.



Form Ib - Home address form (header)





For	m Ib – Home address fo)rm	(Part I)		
	All candidates must	con	nplete Part	l of Form Ib	
				te must be given her	
This should be the actual full name (rather		it mu neir h	ust not be a b nome)	ions - it must be the ousiness address (un <u>C guidance.</u>	
than	Part 1: To be completed by all can	didate	s in England		
commonly	Fullname of candidate		Joseph Smith	7	
used name). Check it is	Home address <mark>(in full)</mark>		J Forest Lane Southfold, S99	zw	
the same	Qualifying address: Add your qualifying a relevant qualifications below (yo				
full name as given in	Qualifications that apply (tick those which a	<mark>apply)</mark>	Address		
Form Ia.	(a) I am registered as a local government elector for the area of the parish named above				
	(b) I have, during the whole of the precedir 12 months occupied as owner or tenant lar or other premises in the parish named above				
	(c) my principal or only place of work durin the preceding 12 months has been in the parish named above	9 ~	Dr Jo's Medical 3 High Street I	l Practice Northfold, S99 2AB	
	(d) I have during the whole of the precedin 12 months resided in the parish named above or within 4.8 kilometres of it.	9			
	Witness details		Cit a lader	Q	
	Full name of the person who will witness the candidate's consent to nomination form	e	Sidney Jackson	Brown	
	Full home address of the person who will w the candidate's consent to nomination form		3 Forest Lane Southfold, S99	JZW	
	ddress should be written next to cations which apply.	o ea	c h of	There are no restrictions on wh be a witness, but t	
lf applicab each quali	le, a different address may be u fication.	sed fo	or	same person will to witness Form	need
Must mate	ch the information given on For	m Ic		Page Version Janua	9 of 17 ry 2025



Form Ib – Home address form (Part 2)

Candidates who do not want their home address printed on the ballot paper must complete and sign Part 2 of Form 1b.

Part 2 should be submitted whether it is completed or not.

Part 2: To be completed only if you do not wish your home address to be made public.

Note: Please submit this part (part 2) of the home address form with your nomination papers, even if your home address is to be made public.

If you request that your home address is not made public then your address will not appear on the statement of persons nominated, notice of poll or the ballot paper. Instead the name of the relevant area in which your home address is situated (or country, if outside the UK), as explained below, will appear on the statement of persons nominated, notice of poll and the ballot papers.

Statement: I require my home address r		
The relevant area my home address is situated in:	Southmarsh (insert name of relevant area) ²	
OR		
My home address is situated outside the UK. My home address is situated in:	(insert name of country)	lf either of the two
Signature of candidate (only required w	nere Part 2 above has been completed)	boxes
Candidate's signature:	J.Smith	above have been
Date:	**/**/*	completed the form

The relevant area is the county/district/London borough in which the home address is situated.

For example, if the candidate's home address is in the Southmarsh District Council area, the name of the relevant area is 'Southmarsh'.

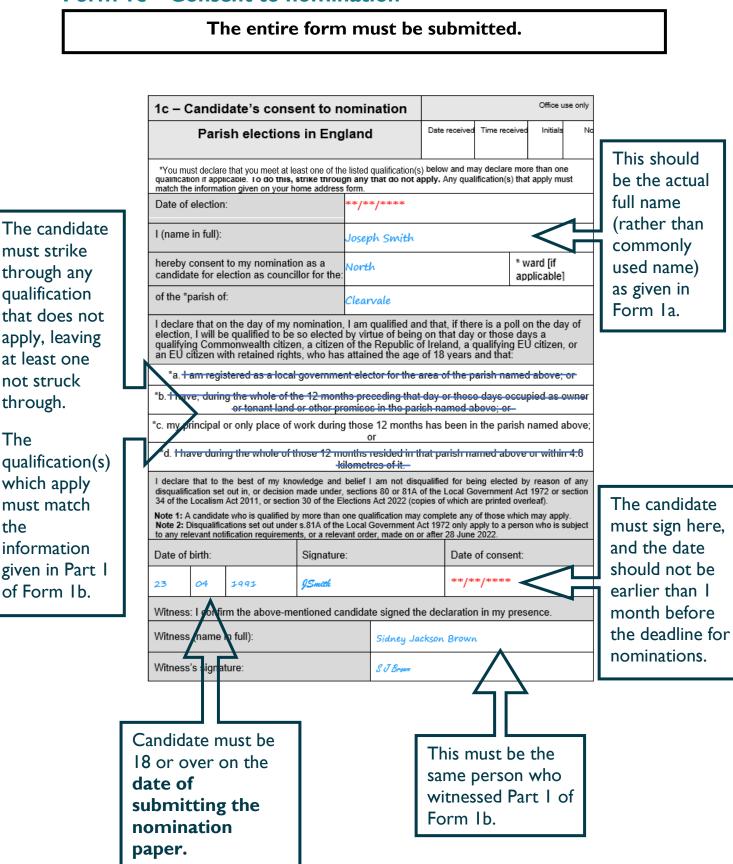
The parish or parish ward should not be given here.

For further information see the <u>EC</u> guidance.

must be signed and

dated.





Form Ic – Consent to nomination

Page **11** of **17** Version January 2025



Form 2 – Certificate of authorisation

For party candidates only

2 – Certificate of authorisation Office use only							If the candidate is
Parish ele	ctions in E	England	Date received	Time received	Initials	No	authorised to use a specific
Details of candid	ate to be au	thorised and the	allowed d	escription/	party n	ame	registered description or
[Ward]/parish name:			Date				the party name, it should be written
The candidate (name in full):							here. Must match
Name of political part	у:	Political part	y registered	with the Electo	ral Com	mission	description on Form Ia.
I hereby certify that the may include the follow registered description name in their nomina Note: it is an offence or auth	ving or party tion form: to sign this fo	orm if you are not the party's reg				office	Or, if the candidate is authorised to choose, it should
Signature of party's n Officer (or person au registered Nominatin	egistered Norr horised by the	ninating					say 'any registered
Name of person sign	ng this form:						description or the party's name
Date:							as registered with the Electoral
							Commission' Check the <u>EC</u>
	ne autho	the party's N rised by ther anted.		•	er		website for descriptions.

Registered party names and descriptions can be found on the **Electoral Commission website:** http://search.electoralcommission.org.uk/

Search the registration details of the party and click for more details to view the descriptions available to choose from.



Form 3 – Emblem request form

For party candidates only

(To request an emblem as registered with the EC)

3 – Request for a party emblem	Office use only			
Parish elections in England	Date received	Time received	Initials	No

Candidate's reque	st for use	of an emb	lem			
[Ward]/parish name:			Date of election:			
Candidate name in full:						This should
I request that the bal	lot paper sh	all contain, a <u>c</u>	gainst my name, t	he following re	gistered	be the name
emblem (please id	entify which	emblem if the	e party has registe	ered more than	i one):	as registered
Emblem to be used						with the EC
(Please use name or de						e.g., "Emblem
as on the <u>Electoral Com</u> website):	mission's					for use in
Candidate's signature:			Λ			England" or "Emblem ID 999"
Date:			ζΔ			
			1ust be sign he candidate	· · · ·		

Emblems can be found on the Electoral Commission website: http://search.electoralcommission.org.uk/

by searching the registration details for the party and clicking for more details to view the emblems.

The RO may supply a printout of the emblems for checking purposes – it would be considered good practice to do so.



Appendix A – Example of correctly completed nomination

1a – Nomination paper	1a – Nomination paper			Office use only				
Parish election in Eng	Date received	Time received	Initials	No				
*ELECTION OF PARISH COUNCILLORS for the								
North	*[ward of the] if applicable							
*parish of *Delete whichever is inappropriate	Clearvale							
Date of election:	**/**/***	:						

We, the undersigned, being local government electors for the said *ward/parish do hereby nominate the under-mentioned person as a candidate at the said election.

Candidate's Details					
Candidate's surname	Smith	Mr/Mrs/Miss/ Ms/Dr/Other			
Other forenames in full	Joseph				
Commonly used surname (if any)					
Commonly used forenames (if any)	Jo				
Description (if any) Use no more than six words	Community Focussed Doctor				

			Electoral number		
	Signature	Print name	Polling District	Elector Number	
Proposer	S Jones	Sarah Jones	AE	123	
Seconder	Tjones	Tom Jones	AE	124	



1b – Home address form					Office u	se only	
Parish elections in England			Date received	Time received	Initials	No	
*ELECTION OF PARISH COUNCILLORS for the							
North *[ward			l of the] <i>if ap</i>	plicable			
parish of *Delete whichever is inappropriate	110000000						
Date of election:	**/**/***						

You must complete Part 1

Only complete Part 2 if you do not wish your home address to be made public

Part 1: To be completed by all candidates in England								
Full name of candidate		Joseph Smith						
Home address (in full)		3 Forest Lane						
		Southfold, S99 JZW						
Qualifying address: Add your qualifying address, or qualifying addresses (in full) to each of the relevant qualifications below (you can complete more than one qualification).								
Qualifications that apply (tick those which app	ly)	Address						
(a) I am registered as a local government elector for the area of the parish named above								
(b) I have, during the whole of the preceding 12 months occupied as owner or tenant land or other premises in the parish named above								
(c) my principal or only place of work during	~	Dr Jo's Medical Practice						
the preceding 12 months has been in the parish named above		3 High Street Northfold, S99 2AB						
(d) I have during the whole of the preceding 12 months resided in the parish named above or within 4.8 kilometres of it.								
Witness details								
Full name of the person who will witness the candidate's consent to nomination form	Sidney Jackson Brown							
Full home address of the person who will witness the candidate's consent to nomination form		3 Forest Lane						
		Southfold, S99 1ZW						



Part 2: To be completed only if you do not wish your home address to be made public.

Note: Please submit this part (part 2) of the home address form with your nomination papers, even if your home address is to be made public.

If you request that your home address is not made public then your address will not appear on the statement of persons nominated, notice of poll or the ballot paper. Instead the name of the relevant area in which your home address is situated (or country, if outside the UK), as explained below, will appear on the statement of persons nominated, notice of poll and the ballot papers.

Statement: I require my home address not to be made public				
The relevant area my home address is situated in:	Southmarsh			
	(insert name of relevant area) ²			
OR				
My home address is situated outside the UK. My home address is situated				
in:	(insert name of country)			
Signature of candidate (only required where Part 2 above has been completed)				
Candidate's signature:	JSmith			
Date:	**/**/***			

Deliver both Parts 1 and 2 with the nomination form to the Returning Officer by no later than 4pm on the last day to deliver nominations

² the name of the "relevant area" in which your home address is situated (if your home address is in the UK)

- For home addresses in England:
 - if the address is within a district for which there is a district council, that district;
 - if the address is within a county in which there are no districts with councils, that county;
 - if the address is within a London borough, that London borough;
 - if the address is within the City of London (including the Inner and Middle Temples), the City of London; and
 - if the address is within the Isles of Scilly, the Isles of Scilly
- For home addresses in Wales:
 - if the address is within a county, that county;
 - if the address is within a county borough, that county borough
- For home addresses in Scotland:
 - the local government area in which the address is situated
- For home addresses in Northern Ireland:
 - the local government district in which the address is situated

Note: The relevant area should be given in the format described above and is not the ward or parish, nor should the local authority name be given in full



1c – Candidate's consent to nomination			Office use only						
Parish elections in England			Date received	Time rece	ived	Initials	Na		
*You must declare that you meet at least one of the listed qualification(s) below and may declare more than one qualification if applicable. To do this, strike through any that do not apply. Any qualification(s) that apply must match the information given on your home address form.									
Date of election:	**/*	:/**/****							
I (name in full):	Josep	seph Smith							
hereby consent to my nomination as a candidate for election as councillor for the	ne: Nort	h		* ward [if applicable]					
of the *parish of:	Clear	Clearvale							
I declare that on the day of my nomination, I am qualified and that, if there is a poll on the day of election, I will be qualified to be so elected by virtue of being on that day or those days a qualifying Commonwealth citizen, a citizen of the Republic of Ireland, a qualifying EU citizen, or an EU citizen with retained rights, who has attained the age of 18 years and that:									
*a. I am registered as a local government elector for the area of the parish named above; or									
*b. I have, during the whole of the 12 months preceding that day or those days occupied as owner or tenant land or other premises in the parish named above; or									
*c. my principal or only place of work during those 12 months has been in the parish named above; or									
*d. Thave during the whole of those 12 months resided in that parish named above or within 4.8 kilometres of it.									
I declare that to the best of my knowledge and belief I am not disqualified for being elected by reason of any disqualification set out in, or decision made under, sections 80 or 81A of the Local Government Act 1972 or section 34 of the Localism Act 2011, or section 30 of the Elections Act 2022 (copies of which are printed overleaf).									
Note 1: A candidate who is qualified by more than one qualification may complete any of those which may apply. Note 2: Disqualifications set out under s.81A of the Local Government Act 1972 only apply to a person who is subject to any relevant notification requirements, or a relevant order, made on or after 28 June 2022.									
Date of birth: Signate	Signature:		Date	Date of consent:					
23 04 1991 JSmith			**/*	**/**/***					
Witness: I confirm the above-mentioned candidate signed the declaration in my presence.									
Vitness (name in full): Side		Sidney Ja	Sidney Jackson Brown						
Witness's signature:			S J Brown						